

Is Now Part of



ON Semiconductor®

To learn more about ON Semiconductor, please visit our website at <u>www.onsemi.com</u>

Please note: As part of the Fairchild Semiconductor integration, some of the Fairchild orderable part numbers will need to change in order to meet ON Semiconductor's system requirements. Since the ON Semiconductor product management systems do not have the ability to manage part nomenclature that utilizes an underscore (_), the underscore (_) in the Fairchild part numbers will be changed to a dash (-). This document may contain device numbers with an underscore (_). Please check the ON Semiconductor website to verify the updated device numbers. The most current and up-to-date ordering information can be found at www.onsemi.com. Please email any questions regarding the system integration to Fairchild_questions@onsemi.com.

ON Semiconductor and the ON Semiconductor logo are trademarks of Semiconductor Components Industries, LLC dba ON Semiconductor or its subsidiaries in the United States and/or other countries. ON Semiconductor owns the rights to a number of patents, trademarks, copyrights, trade secrets, and other intellectual property. A listing of ON Semiconductor's product/patent coverage may be accessed at www.onsemi.com/site/pdf/Patent-Marking.pdf. ON Semiconductor reserves the right to make changes without further notice to any products herein. ON Semiconductor makes no warranty, representation or guarantee regarding the suitability of its products for any particular purpose, nor does ON Semiconductor assume any liability arising out of the application or use of any product or circuit, and specifically disclaims any and all liability, including without limitation special, consequential or incidental damages. Buyer is responsible for its products and applications using ON Semiconductor data sheets and/or specifications can and do vary in different applications and actual performance may vary over time. All operating parameters, including "Typicals" must be validated for each customer application by customer's technical experts. ON Semiconductor does not convey any license under its patent rights of others. ON Semiconductor products are not designed, intended, or authorized for use as a critical component in life support systems or any FDA Class 3 medical devices or medical devices with a same or similar classification in a foreign jurisdiction or any devices intended for implantation in the human body. Should Buyer purchase or use ON Semiconductor products for any such unintended or unauthorized applications, and expenses, and reasonable attorney fees arising out of, directly or indirectly, any claim of personal injury or death associated with such unintended or unauthorized use, even if such claim alleges that ON Semiconductor was negligent regarding the design or manufacture of the part. ON Semiconductor is an equif prese

FAIRCHILD

SEMICONDUCTOR


FQP4N90C / FQPF4N90C **N-Channel QFET® MOSFET** 900 V, 4.0 A, 4.2 Ω

Description

This N-Channel enhancement mode power MOSFET is • 4.0 A, 900 V, R_{DS(on)} = 4.2 Ω (Max.) @ V_{GS} = 10 V, produced using Fairchild Semiconductor's proprietary planar stripe and DMOS technology. This advanced MOSFET technology has been especially tailored to reduce on-state • Low Gate Charge (Typ. 17 nC) resistance, and to provide superior switching performance • Low Crss (Typ. 5.6 pF) and high avalanche energy strength. These devices are suitable for switched mode power supplies, active power • 100% Avalanche Tested factor correction (PFC), and electronic lamp ballasts.

Features

- $I_{D} = 2.0 \text{ A}$



Absolute Maximum Ratings T_c = 25°C unless otherwise noted.

Symbol	Parameter		FQP4N90C	FQPF4N90C	Unit
V _{DSS}	Drain-Source Voltage		9	00	V
I _D	Drain Current - Continuous ($T_C = 25^{\circ}C$)		4	4 *	А
	- Continuous (T _C = 100°C)	_	2.3	2.3 *	А
ЪМ	Drain Current - Pulsed	(Note 1)	16	16 *	А
V _{GSS}	Gate-Source Voltage		±	V	
E _{AS}	Single Pulsed Avalanche Energy	(Note 2)	570		mJ
I _{AR}	Avalanche Current	(Note 1)	4		Α
E _{AR}	Repetitive Avalanche Energy	(Note 1)	14		mJ
dv/dt	Peak Diode Recovery dv/dt	(Note 3)	4.5		V/ns
PD	Power Dissipation ($T_C = 25^{\circ}C$)		140	47	W
	- Derate above 25°C		1.12	0.38	W/°C
T _J , T _{STG}	Operating and Storage Temperature Range	-55 to +150		°C	
TL	Maximum Lead Temperature for Soldering, 1/8" from Case for 5 Seconds.		3	°C	

* Drain current limited by maximum junction temperature.

Thermal Characteristics

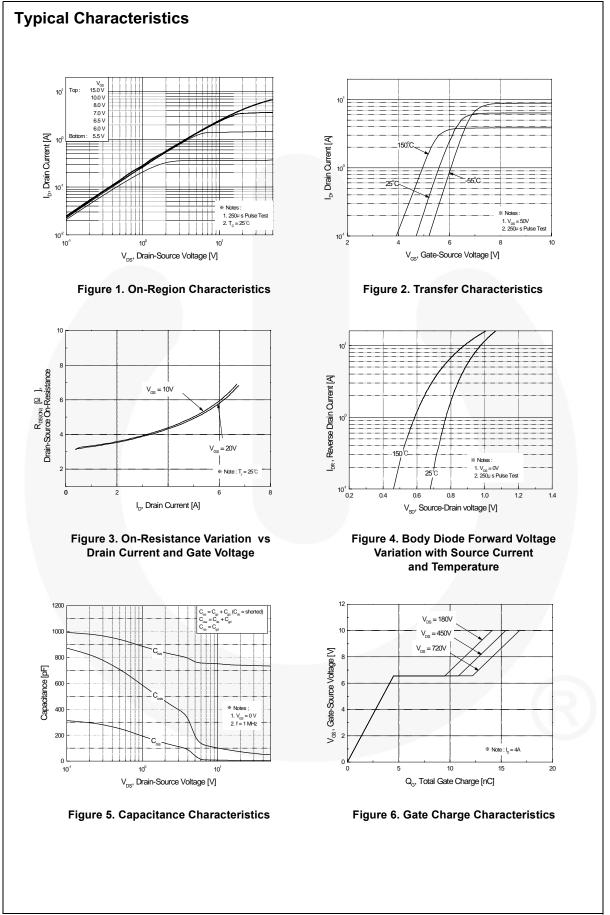
Symbol	Parameter	FQP9N90C	FQPF9N90CT	Unit	
$R_{\theta JC}$	Thermal Resistance, Junction-to-Case, Max.	0.89	2.66	°C/W	
$R_{\theta CS}$	Thermal Resistance, Case-to-Sink Typ, Max.	0.5		°C/W	
R_{\thetaJA}	Thermal Resistance, Junction-to-Ambient, Max.	62.5	62.5	°C/W	

December 2013

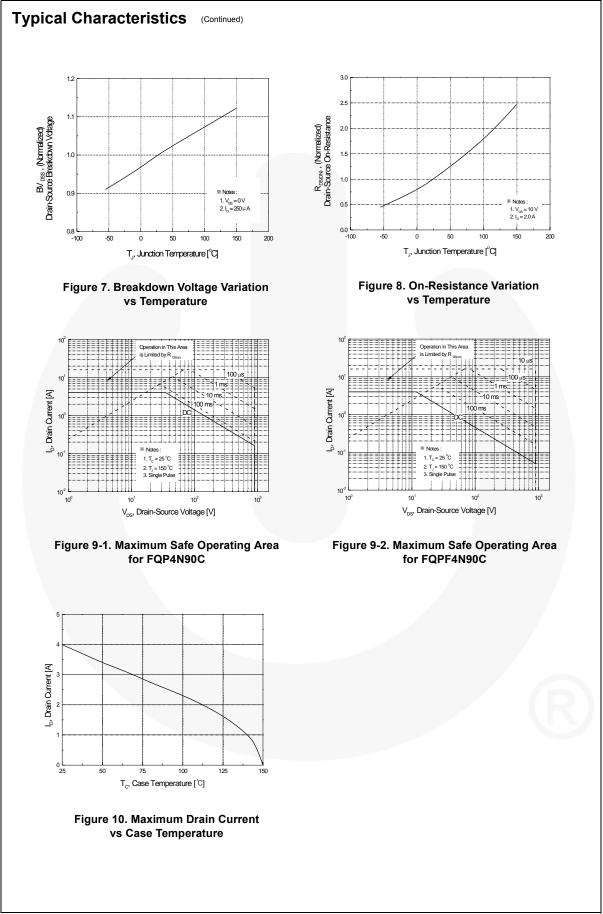
Part NumberTop MarkFQP4N90CFQP4N90C		Pack	ckage Packing Method Reel S		Size	Tape Width		Quantity		
		FQP4N90C	TO-	220	Tube	N/.	A	N/A		50 units
FQPF4N90C FQPF4N90C TO-		TO-2	220F	Tube	N/	Ά	N/A		50 units	
Electric	cal Cha	racteristics	T _C = 25°0	C unless ot	herwise noted.					
Symbol		Parameter			Test Conditions		Min.	Тур.	Max.	Unit
Off Cha	racterist	ics								
BV _{DSS}	Drain-Sou	rce Breakdown Volta	ige	V _{GS} =	0 V, I _D = 250 μA		900			V
ΔBV_{DSS} / ΔT_{J}	Breakdow Coefficient	n Voltage Temperatu t	ire	$I_D = 250 \ \mu$ A, Referenced to 25°C			1.05		V/°C	
I _{DSS}	Zero Gate Voltage Drain Current		$V_{DS} = 900 \text{ V}, \text{ V}_{GS} = 0 \text{ V}$				10	μA		
			V _{DS} = 720 V, T _C = 125°C					100	μA	
I _{GSSF}	Gate-Body	/ Leakage Current, F	orward	$V_{GS} = 30 \text{ V}, V_{DS} = 0 \text{ V}$					100	nA
I _{GSSR}	Gate-Body	dy Leakage Current, Reverse		$V_{GS} = -30 \text{ V}, V_{DS} = 0 \text{ V}$				-100	nA	
On Cha	racterist	ics								
V _{GS(th)}	Gate Thre	shold Voltage		$V_{DS} =$	V_{GS} , $I_D = 250 \ \mu A$		3.0		5.0	V
R _{DS(on)}		ic Drain-Source Resistance		V _{GS} = 10 V, I _D = 2 A			3.5	4.2	Ω	
9 _{FS}	Forward T	Transconductance		$V_{DS} = 50 \text{ V}, I_{D} = 2 \text{ A}$			5		S	
Dynami	ic Charac	teristics								
C _{iss}	Input Capa	acitance		$V_{DS} = 25 \text{ V}, \text{ V}_{GS} = 0 \text{ V},$			740	960	pF	
C _{oss}	Output Ca	t Capacitance		f = 1.0 MHz			65	85	pF	
C _{rss}	Reverse T	ransfer Capacitance					5.6	7.3	pF	
Switchi	ng Chara	acteristics								
t _{d(on)}	Turn-On D		_		450.1/1 4.4			25	60	ns
t _r	Turn-On R		-	$V_{DD} = 450 \text{ V}, \text{ I}_D = 4 \text{ A},$ $R_G = 25 \Omega$				50	110	ns
t _{d(off)}	Turn-Off D	elay Time		$r_G = 2$	20.82			40	90	ns
t _f	Turn-Off F	all Time				(Note 4)		35	80	ns
Qg	Total Gate	Charge		Vne =	720 V, I _D = 4 A,			17	22	nC
Q _{gs}	Gate-Sour	ce Charge		$V_{\rm GS} = 10$ V (Note 4)		/	4.5		nC	
Q _{gd}	Gate-Drain	n Charge					7.5		nC	
	I		stice c	ad Mar	vimum Potinco					
I _S	1	ode Characteris Continuous Drain-S							4	Α
I _{SM}	Maximum Pulsed Drain-Source Diode F								16	Α
V _{SD}		rce Diode Forward V		$V_{GS} = 0 V, I_{S} = 4 A$					1.4	V
t _{rr}		ecovery Time	5		0 V, I _S = 4 A,			450		ns
Q _{rr}		ecovery Charge		$dl_{\rm F}/dt = 100 \text{ A/}\mu\text{s}$				3.5		μC

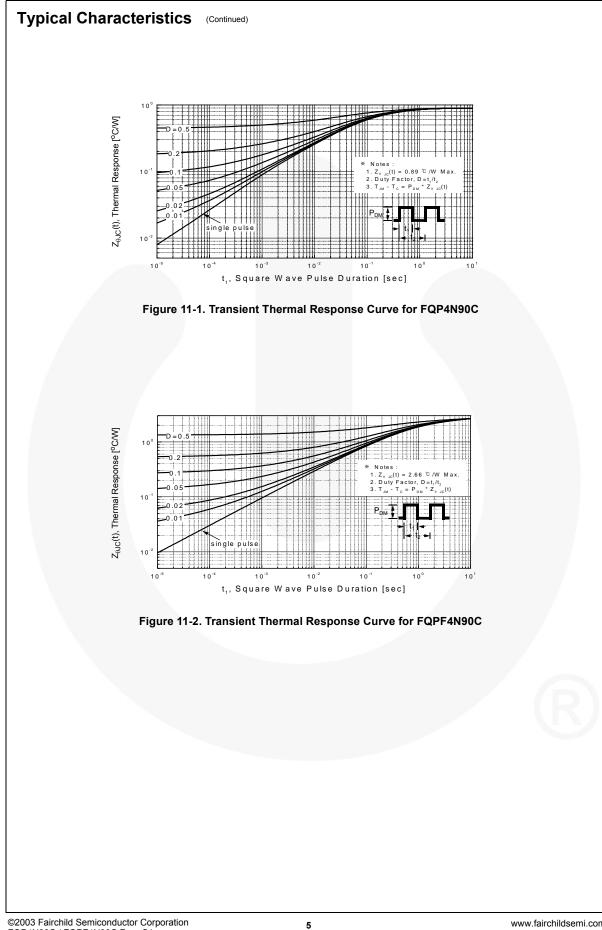
Notes: 1. Repetitive rating : pulse-width limited by maximum junction temperature. 2. L = 67 mH, I_{AS} = 4 A, V_{DD} = 50 V, R_G = 25 Ω , starting T_J = 25°C. 3. I_{SD} ≤ 4 A, di/dt ≤ 200 A/µs, V_{DD} ≤ BV_{DSS}, starting T_J = 25°C. 4. Essentially independent of operating temperature.

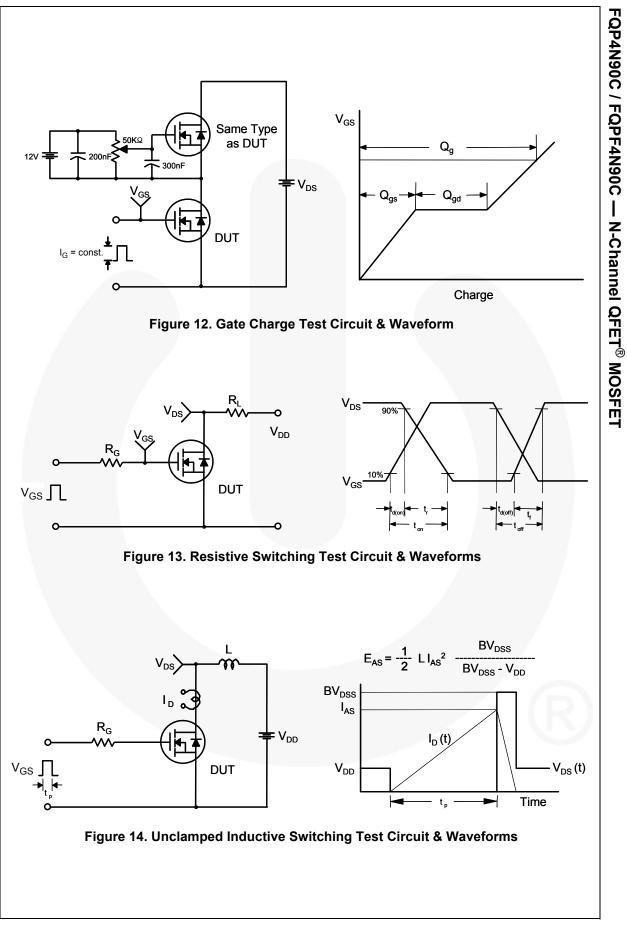
FQP4N90C / FQPF4N90C — N-Channel QFET[®] MOSFET

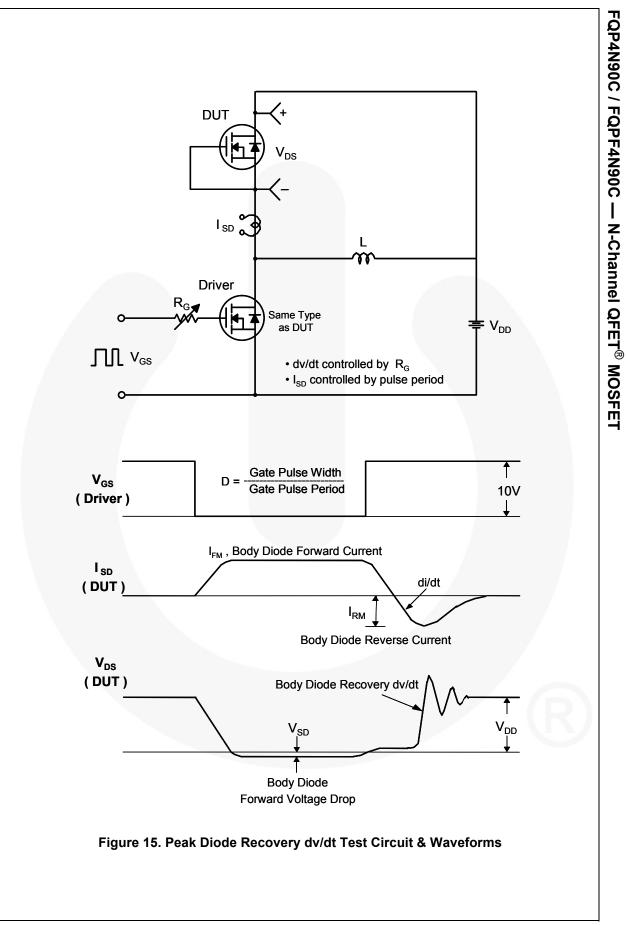


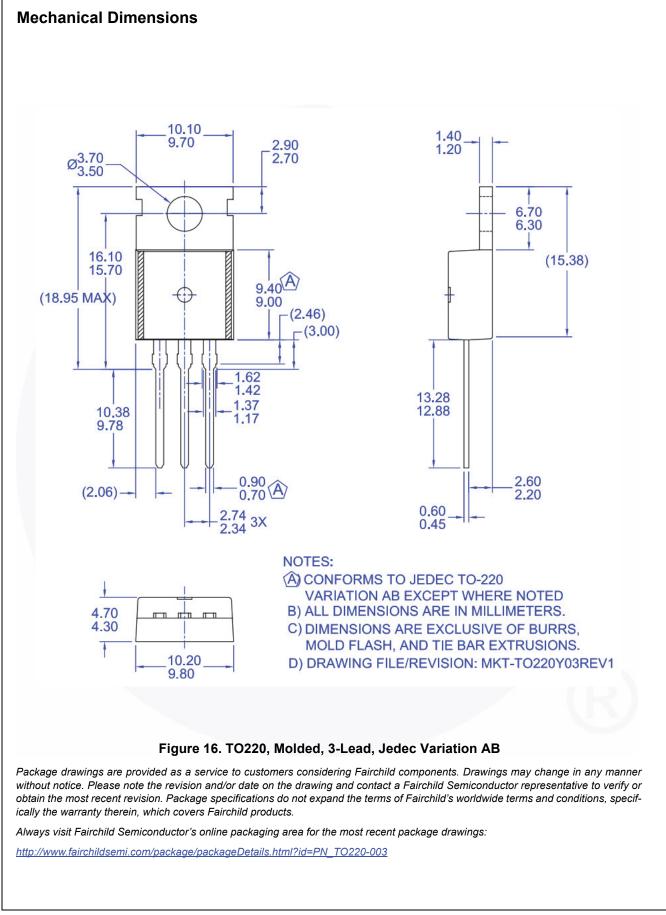
FQP4N90C / FQPF4N90C — N-Channel QFET[®] MOSFET

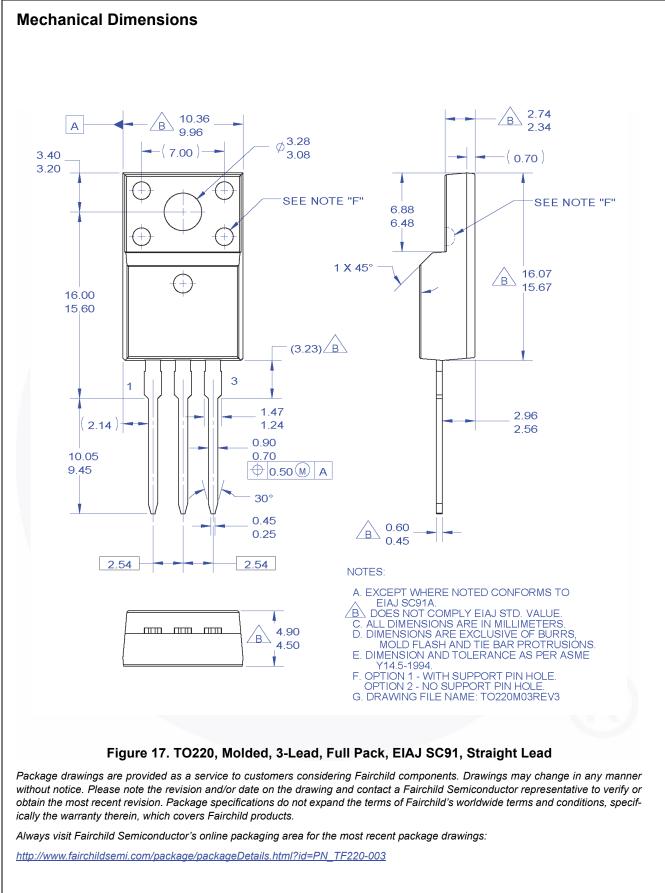












FQP4N90C / FQPF4N90C

Ï



	Advance Information	Formative / In Design	may change in any manner without notice.
	Preliminary	First Production	Datasheet contains preliminary data; supplementary data will be published at a later date. Fairchild Semiconductor reserves the right to make changes at any time without notice to improve design.
	No Identification Needed	Full Production	Datasheet contains final specifications. Fairchild Semiconductor reserves the right to make changes at any time without notice to improve the design.
	Obsolete	Not In Production	Datasheet contains specifications on a product that is discontinued by Fairchild Semiconductor. The datasheet is for reference information only.
l			Rev. 166

ON Semiconductor and are trademarks of Semiconductor Components Industries, LLC dba ON Semiconductor or its subsidiaries in the United States and/or other countries. ON Semiconductor owns the rights to a number of patents, trademarks, copyrights, trade secrets, and other intellectual property. A listing of ON Semiconductor's product/patent coverage may be accessed at <u>www.onsemi.com/site/pdf/Patent-Marking.pdf</u>. ON Semiconductor reserves the right to make changes without further notice to any products herein. ON Semiconductor makes no warranty, representation or guarantee regarding the suitability of its products for any particular purpose, nor does ON Semiconductor assume any liability arising out of the application or use of any product or circuit, and specifically disclaims any and all liability, including without limitation special, consequential or incidental damages. Buyer is responsible for its products and applications using ON Semiconductor products, including compliance with all laws, regulations and safety requirements or standards, regardless of any support or applications information provided by ON Semiconductor. "Typical" parameters which may be provided in ON Semiconductor data sheets and/or specifications can and do vary in different applications and actual performance may vary over time. All operating parameters, including "Typicals" must be validated for each customer application by customer's technical experts. ON Semiconductor does not convey any license under its patent rights of others. ON Semiconductor products are not designed, intended, or authorized for use as a critical component in life support systems or any FDA Class 3 medical devices or medical devices with a same or similar classification in a foreign jurisdiction or any devices intended for implantation in the human body. Should Buyer purchase or use ON Semiconductor haves against all claims, costs, damages, and expenses, and reasonable attorney fees arising out of, directly ori indirectly, any claim of personal injury or death

PUBLICATION ORDERING INFORMATION

LITERATURE FULFILLMENT:

Literature Distribution Center for ON Semiconductor 19521 E. 32nd Pkwy, Aurora, Colorado 80011 USA Phone: 303-675-2175 or 800-344-3860 Toll Free USA/Canada Fax: 303-675-2176 or 800-344-3867 Toll Free USA/Canada Email: orderlit@onsemi.com N. American Technical Support: 800–282–9855 Toll Free USA/Canada Europe, Middle East and Africa Technical Support: Phone: 421 33 790 2910

Japan Customer Focus Center Phone: 81-3-5817-1050 ON Semiconductor Website: www.onsemi.com

Order Literature: http://www.onsemi.com/orderlit

For additional information, please contact your local Sales Representative

© Semiconductor Components Industries, LLC

Mouser Electronics

Authorized Distributor

Click to View Pricing, Inventory, Delivery & Lifecycle Information:

onsemi:

FQP4N90C FQPF4N90C FQPF4N90CT